

in Computer Basics for ESL Learners



**Chapter 6: The Internet** 



### **Learning Objectives**

- Computer Objectives
  - ▲ Open and use Google Chrome
  - ▲ Use a search engine to find information
  - ▲ Type an Internet address to go to a website
  - ▲ Apply for a job online

- Language Objectives
  - Use vocabulary words to describe opening and using Google Chrome
  - ▲ Describe actions to take when using a search engine
  - ▲ Use appropriate verbs when describing how to find information on the Internet
  - Talk about typing addresses in the address bar
  - ▲ Tell a partner how to go to a website

# **Picture Dictionary – Nouns**

| Term                | Definition   |
|---------------------|--|
| Internet            | Computers from all over the world connected so they can communicate                                    |
| Modem               | A tool that connects your computer to the Internet   |
| Link                | An object or text that takes you from one web page to another when you click it                        |
| Internet connection | The system that lets you contact the Internet  |
| Website             | A place on the Internet where you can find information by using a search engine or an Internet address |



# Picture Dictionary – Nouns (cont.)

| Term                            | Definition  |
|---------------------------------|---|
| Internet address                | The unique address for each web page  |
| Web browser                     | Software that lets you connect to the Internet  |
| Simulation                      | An exercise that is not real; it is planned ahead of time, with all the possibilities already set |
| ISP (Internet service provider) | A company that gives you a connection to the Internet; usually, you pay money for this service    |
| Homepage                        | The web page that appears when you open Google Chrome or another web browser                      |
| Search engine                   | A website you can use to look for things on the Internet  |
| ScreenTip                       | A small message that comes up when you hold your mouse arrow on top of it                         |




# **Computer Verbs**

| Verb    | Meaning   |
|---------|---|
| Browse  | To look around on the Internet                              |
| Connect | To make contact with the Internet                           |
| Search  | To look for information on a specific topic on the Internet |
| Visit   | To look at a website  |



#### What Is the Internet?

- It is millions of computers from all parts of the world connected so they can communicate.
  - ▲ To join the Internet, you must have an Internet connection.
  - ▲ Get one by signing up with an Internet service provider (ISP).





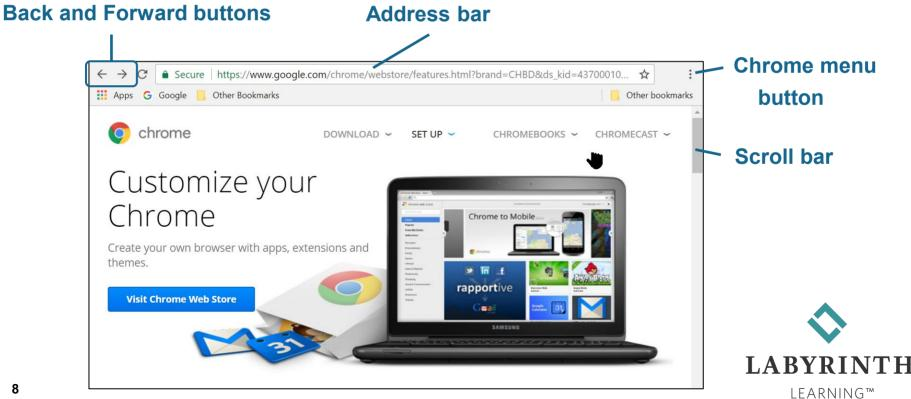
### What Is the Internet? (cont.)

- Types of Internet connections:
  - ▲ Dial-up
  - ▲ Cable
  - **▲** DSL
  - ▲ Satellite
  - ▲ Wi-Fi



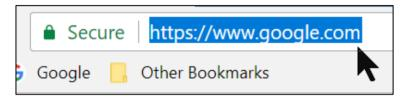
### **Google Chrome**

- You need an Internet (or web) browser to connect your computer to the Internet.
  - ▲ Google Chrome is an Internet browser.



#### The Address Bar

Click in the address bar, and the address there becomes highlighted.

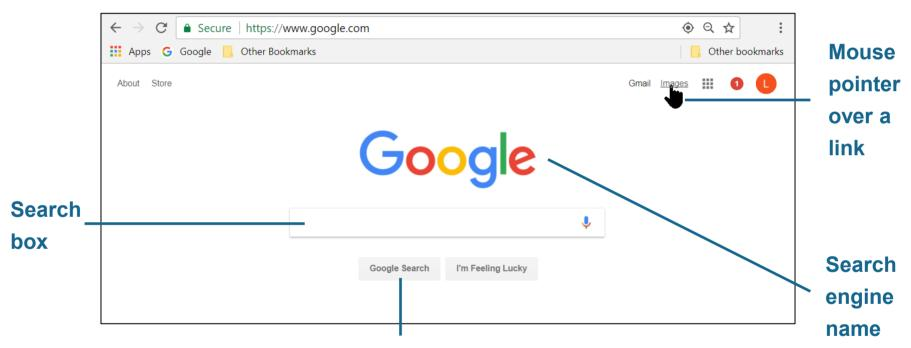


Type a new address (URL) and tap [Enter].



### **Search Engines**

Use a search engine to look for things on the Internet.



Button that starts the search



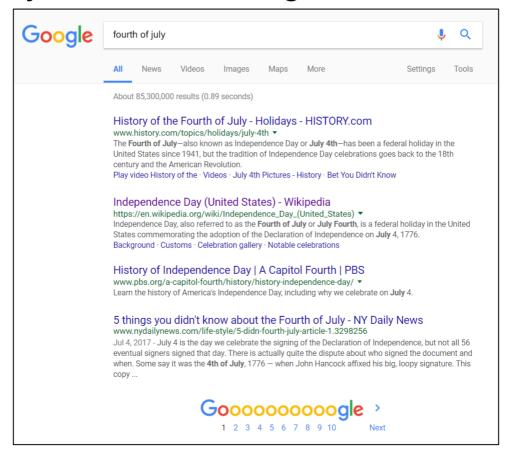
### **Search Engines (cont.)**

- Search engine results change every day.
- Different search engines will give you different search results.
  - ▲ Other search engines: Yahoo.com, Bing.com



#### **Search Results**

Look at the search results and decide which ones have what you are searching for.





#### **More About Scroll Bars**

Use scroll bars and arrows to move around in a window and to see parts of a webpage that do not show.

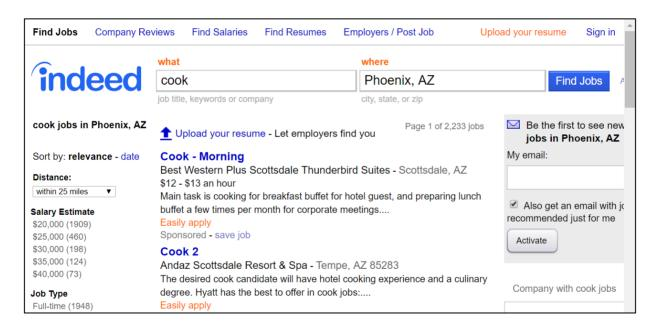


Horizontal scroll bar



#### Search for a Job Online

- Most people find jobs online.
- You can apply to many jobs from the Internet.



You can use email to easily communicate with companies.

